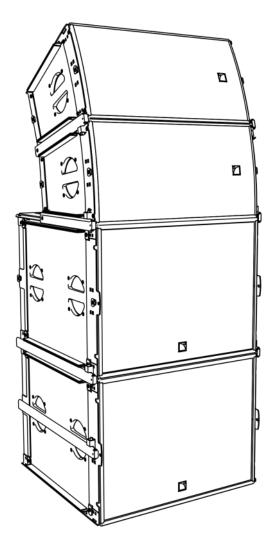
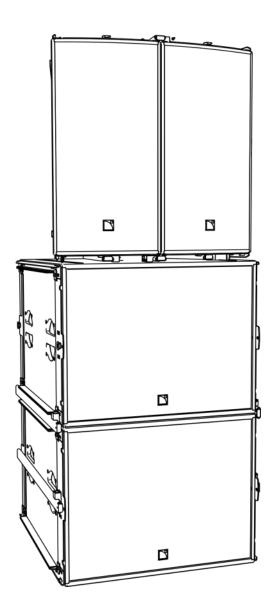
ARCS Wide/Focus

user manual (EN)





VERSION 3.0

Document reference: ARCSWIFO_UM_EN_3.0

Distribution date: April 11, 2017

© 2017 L-ACOUSTICS[®]. All rights reserved.

No part of this publication may be reproduced or transmitted in any form or by any means without the express written consent of the publisher.



SAFETY INSTRUCTIONS

- I. Read this manual
- 2. Follow all SAFETY INSTRUCTIONS as well as DANGER and OBLIGATION warnings
- 3. Never incorporate equipment or accessories not approved by L-ACOUSTICS®
- 4. Read all the related PRODUCT INFORMATION documents before exploiting the system The product information document is included in the shipping carton of the related system component.
- 5. Read the RIGGING MANUAL before installing the system Use the rigging accessories described in the rigging manual and follow the associated procedures

6. Beware of sound levels

Do not stay within close proximity of loudspeakers in operation and consider wearing earplugs. Loudspeaker systems are capable of producing very high sound pressure levels (SPL) which can instantaneously lead to permanent hearing damage to performers, production crew and audience members. Hearing damage can also occur with prolonged exposure to sound: 8 h at 90 dB(A), 30 min at 110 dB(A), less than 4 min at 130 dB(A).

SYMBOLS

The following symbols are used in this document:



DANGER

This symbol indicates a potential risk of harm to an individual or damage to the product. It can also notify the user about instructions that must be strictly followed to ensure safe installation or operation of the product.



OBLIGATION

This symbol notifies the user about instructions that must be strictly followed to ensure proper installation or operation of the product.



INFORMATION

This symbol notifies the user about complementary information or optional instructions.

USER MANUAL

VERSION 3.0

CONTENTS

ARCS	[®] WIDE / FOCUS SYSTEM	5
I I	SYSTEM COMPONENTS	6
1.1	Loudspeaker enclosure	6
1.2	Powering and driving system	6
1.3	Loudspeaker cables	6
1.4	Rigging element	6
1.5	Software application	6
2	LOUDSPEAKER CONFIGURATIONS	8
2.1	Line source	8
	Standalone ARCS WIDE/FOCUS line source	8
2.2	Line source with low-frequency element	9
	ARCS WIDE/FOCUS line source + SB18m	9
2.3	Line source element	10
	Single ARCS WIDE/FOCUS enclosure	10
2.4	Line source with low-frequency element	.11
	Single ARCS WIDE/FOCUS + SB18m	.11
3	LOUDSPEAKER CONNECTION	12
3.1	Connectors	.12
3.2	Connection to LA4 / LA4X	13
	Option A	13
	Option B	15
3.3	Connection to LA8	16
	Option A	16
	Option B	18
APPE	NDIX A PRESET DESCRIPTION	20
	[ARCS_WIFO] and [ARCS_WIFO_FI]	.20
	[SB18_60]	20
	[SB18_60_C]	20
APPE	NDIX B RECOMMANDATION FOR SPEAKER CABLES	21
APPE	NDIX C SPECIFICATIONS	22
	ARCS FOCUS	.22
	ARCS WIDE	.23
	SB18m	.24



ARCS® WIDE / FOCUS SYSTEM

The ARCS[®] WIDE and ARCS[®] FOCUS systems are based on two constant curvature enclosures ensuring distinct directivity pattern and SPL capabilities. Intended for medium-throw applications in rental productions and fixed installations, these line sources deliver remarkable acoustic properties and unmatched versatility for applications including FOH L/R systems, central clusters, side-fill monitors, distributed systems and complementary fills.

The main systems components consist of the following:

- ARCS[®] WIDE (H x V: 30° x 90°) element, wide coverage, operating from 55 Hz to 20 kHz;
- ARCS[®] FOCUS (H x V: 15° x 90°) element, focused energy, operating from 55 Hz to 20 kHz;
- SB18m low frequency extension, operating down to 32 Hz;
- LA4, LA4X or LA8 amplified controllers.

The ARCS[®] WIDE or ARCS[®] FOCUS line sources provide high SPL with perfect acoustic coupling, a solid LF performance and constant tonal balance over distance. Both systems can be deployed either as a horizontal array or as a vertical array.

In the coupling plane, the ARCS[®] WIDE and ARCS[®] FOCUS yield a razor-sharp directivity pattern, particularly valuable to sector audience fields while avoiding reflective surfaces. In the other plane, both systems provide a 90° smooth symmetric directivity pattern.

The ARCS[®] WIDE is suited to achieve an extensive coverage with few elements, offering a remarkably compact array preserving sightlines. The total coverage angle of an ARCS[®] WIDE line source is proportional to the number N of enclosures in the array, i.e. N x 30°.

The ARCS[®] FOCUS line source focuses the same acoustic energy within half of the coverage angle, i.e. $N \ge 15^{\circ}$. The ARCS[®] FOCUS is therefore suited to achieve a narrower coverage, offering a higher SPL with a more extended throw than its sibling.

The ARCS[®] WIDE and ARCS[®] FOCUS can also be deployed in "WIFO" hybrid arrays for complex audience geometries. The dual directivity pattern and the various system configurations offered to the sound designer and system engineer allow a high level of creative freedom. Before installation, all these configurations can be acoustically and mechanically modeled with the SOUNDVISION 3D simulation software.

The amplified controllers offer an advanced and precise drive system for the ARCS[®] WIDE and ARCS[®] FOCUS enclosures. Both can be driven with the same preset. All L-ACOUSTICS amplified controllers feature the L-DRIVE, a thermal and over-excursion protection circuit.

Up to 253 LA8 amplified controllers can be connected together via the Ethernet-based L-NET protocol. The LA NETWORK MANAGER software allows online remote control and monitoring of all the connected units, via a user-friendly and intuitive graphic interface, and features the Array Morphing EQ. This exclusive tool allows the engineer to quickly adjust the tonal balance of the system to reach a reference curve or to ensure consistency of the sonic signature.

USER MANUAL

VERSION 3.0

1 SYSTEM COMPONENTS

The system approach developed by L-ACOUSTICS[®] consists in offering a global solution that guarantees the highest and most predictable level of performance at any step of loudspeaker system deployment: modeling, installation, and operation. A complete L-ACOUSTICS[®] system includes enclosures, amplified controllers, cables, rigging system and software applications.

I.I Loudspeaker enclosure

ARCS [®] WIDE	Full-range (55Hz – 20kHz), 2-way passive, constant curvature WST $^{\circledast}$ line source, 90 $^{\circ}$ x 30 $^{\circ}$
ARCS [®] FOCUS	Full-range (55Hz – 20kHz), 2-way passive, constant curvature WST $^{\rm \tiny (8)}$ line source, 90 $^{\circ}$ x 15 $^{\circ}$
SB18m	High power subwoofer (down to 32Hz)



Loudspeaker system design

Sound design aspects are beyond the scope of this document. However, the various applications of the system will be based on the loudspeaker configurations presented in this document.

I.2 Powering and driving system

LA4, LA4X or LA8 Amplified controllers with DSP, preset library and networking capabilities

Operating instructions Refer to the LA4, LA4X, LA8 or LA-RAK user manuals.

I.3 Loudspeaker cables

DO cables (DO.7, DO10, DO25)	8-point PA-COM [®] loudspeaker cables (4 mm ² section). Respective lengths of 0.7 m/2.3 ft, 10 m/32.8 ft, and 25 m/82 ft.
DOSUB-LA8	Breakout cable for four passive enclosures. 8-point PA-COM [®] to 4×2 -point SpeakON [®] (4 mm ² section).
SP cables (SP.7, SP5, SP10, SP25)	4-point SpeakON [®] loudspeaker cables (4 mm ² section). Respective lengths of 0.7 m/2.3 ft, 5 m/16.4 ft, 10 m/32.8 ft and 25 m/82 ft.
SP-YI	Breakout cable for two passive enclosures. 4-point SpeakON [®] to 2 \times 2-point SpeakON [®] (2.5 mm ² section). Provided with CC4FP adapter.

Information about the connection of the enclosures to the LA amplifiers is given in this document. Refer to the LA4, LA4X, LA8 or LA-RAK user manuals for detailed instructions about the whole cabling scheme, including modulation cables and network.

I.4 Rigging element

Rigging elements or procedures are not presented in this document. Refer to the **ARCS[®] WIDE/FOCUS rigging manual**.

I.5 Software application

SOUNDVISION Proprietary acoustical and mechanical 3D modeling software.

LA NETWORK MANAGER Remote control and monitoring of amplified controllers

Using L-ACOUSTICS[®] software

Refer to the SOUNDVISION user manual and the LA NETWORK MANAGER tutorial.





ARCS® WIDE/FOCUS system components (excluding rigging elements and modulation cables)

VERSION 3.0

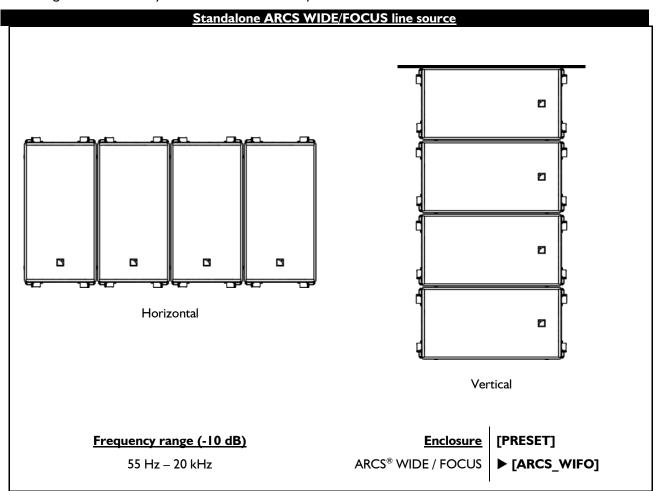
2 LOUDSPEAKER CONFIGURATIONS

2.1 Line source

Deployed as a standalone line source, an ARCS WIDE/FOCUS system operates over the nominal bandwidth of the ARCS WIDE/FOCUS enclosure.

The [ARCS_WIFO] preset allows for a reference frequency response in medium throw applications.

This configuration is driven by the LA4, LA4X or LA8 amplified controller.





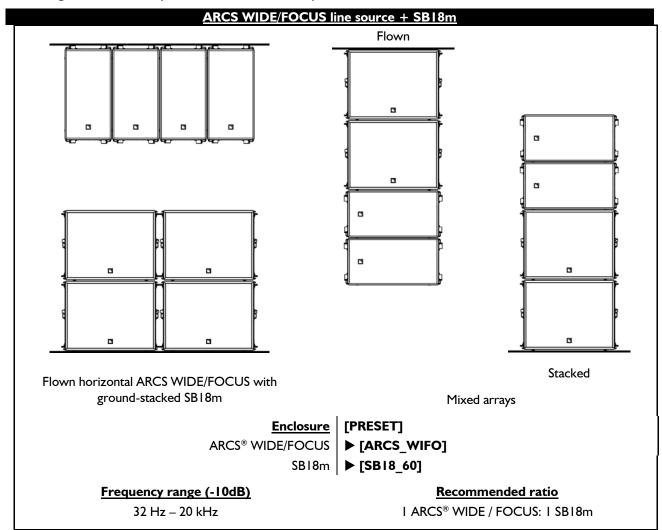
2.2 Line source with low-frequency element

In this configuration – an ARCS[®] WIDE/FOCUS line source deployed with SB18m subwoofers – the system bandwidth is extended in the low end.

The [ARCS_WIFO] preset allows for a reference frequency response in medium throw applications.

The [SB18_60] preset provides the subwoofer enclosures with an upper frequency limit at 60 Hz for an optimal frequency coupling with the ARCS[®] WIDE/FOCUS line source.

This configuration is driven by the LA4, LA4X or LA8 amplified controllers.



USER MANUAL

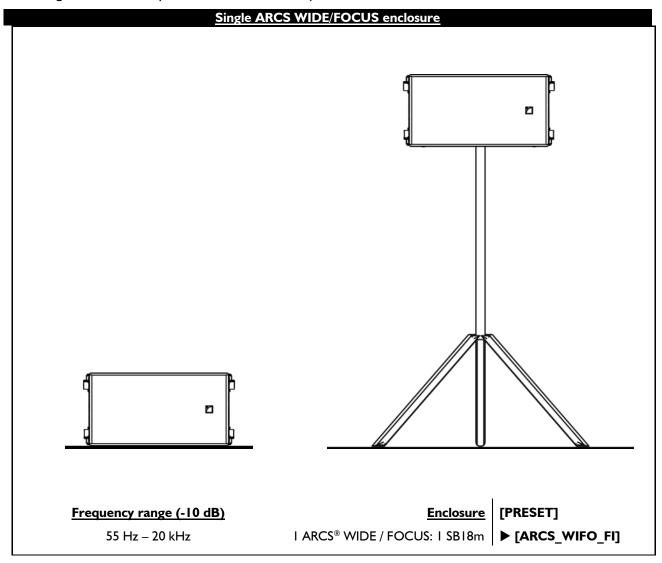
VERSION 3.0

2.3 Line source element

In this configuration – a single $ARCS^{\otimes}$ WIDE/FOCUS enclosure without complementary subwoofers – the system operates over the nominal bandwidth of the enclosure.

The [ARCS_WIFO_FI] preset allows for a reference frequency response in short throw applications.

This configuration is driven by the LA4, LA4X or LA8 amplified controller.





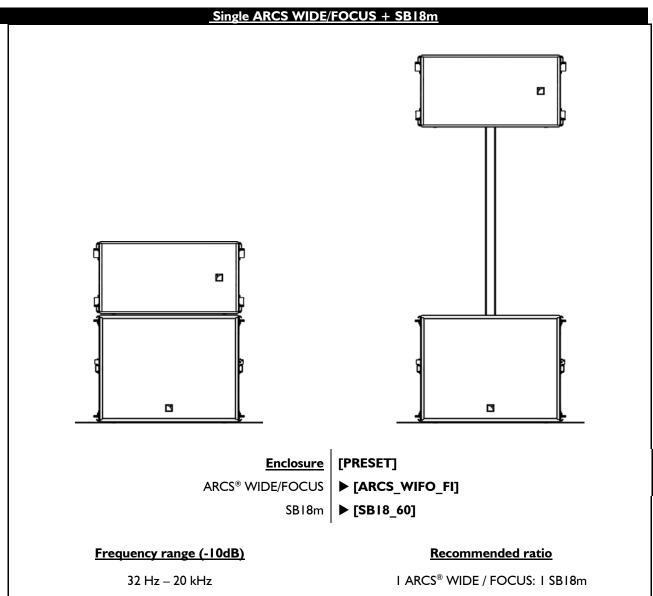
2.4 Line source with low-frequency element

In this configuration – a single ARCS[®] WIDE/FOCUS enclosure deployed with an SB18m subwoofer – the system bandwidth is extended in the low end.

The [ARCS_WIFO_FI] preset allows for a reference frequency response in short throw applications.

The [SB18_60] preset provides the subwoofer enclosures with an upper frequency limit at 60 Hz for an optimal frequency coupling with the ARCS® WIDE/FOCUS element.

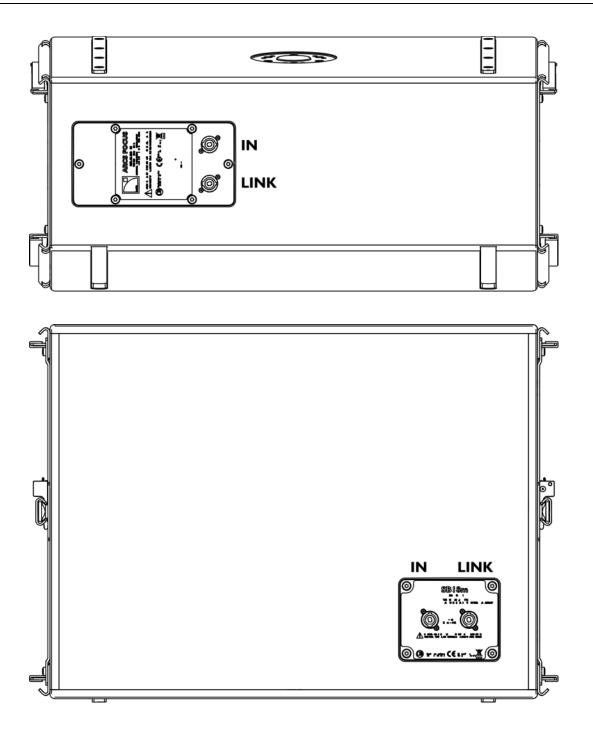
This configuration is driven by the LA4, LA4X or LA8 amplified controllers.



USER MANUAL

3 LOUDSPEAKER CONNECTION

3.1 Connectors



1

Internal pinout for L-ACOUSTICS® ARCS WIDE/FOCUS and SB18m

SpeakON [®] points	Ι+	I -	2 +	2 -
Transducer connectors	+	-	Not used	Not used



3.2 Connection to LA4 / LA4X



Maximum number of enclosures per LA4 / LA4X

One ARCS[®] WIDE/FOCUS or one SB18m can be connected to each output channel on the LA4 / LA4X. Therefore, a single LA4 / LA4X amplified controller can drive up to:

- $4 \times ARCS^{\mathbb{R}}$ WIDE/FOCUS or
- $4 \times SB18m$ or
- $3 \times ARCS^{\textcircled{R}}$ WIDE/FOCUS and $1 \times SB18m$.



Cardioid configuration

Connect the reversed subwoofer(s) to $OUT \ I$ to use the cardioid preset.

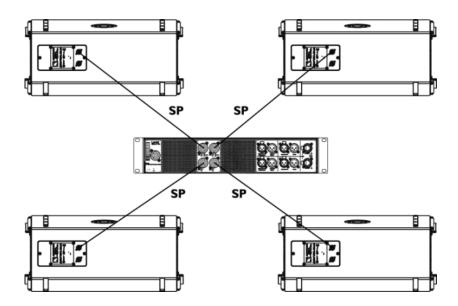


Impedance load

8 Ω for 1 enclosure.

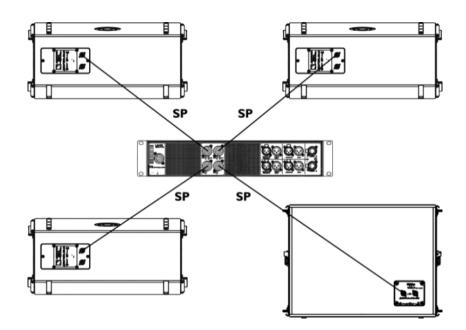
Option A

Use SP cables (SP.7, SP5, SP10 or SP25) to connect first enclosures to the four LA4 / LA4X output channels.

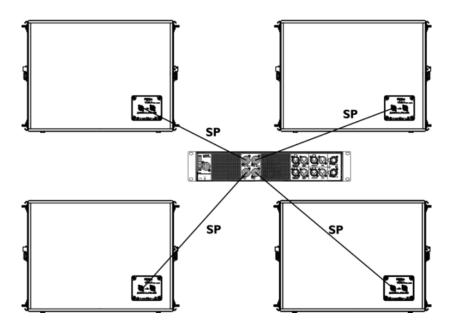


LA4 / LA4X option A maximum configuration with ARCS® WIDE/FOCUS

VERSION 3.0



LA4 / LA4X option A maximum configuration with ARCS® WIDE/FOCUS + SB18m

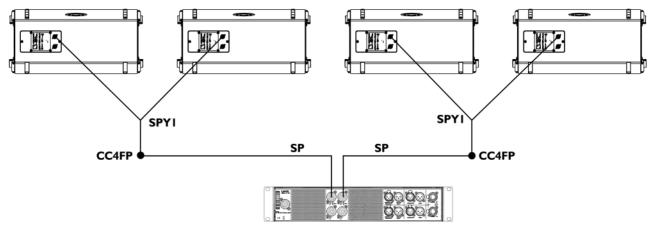


LA4 / LA4X option A maximum configuration with SB18m

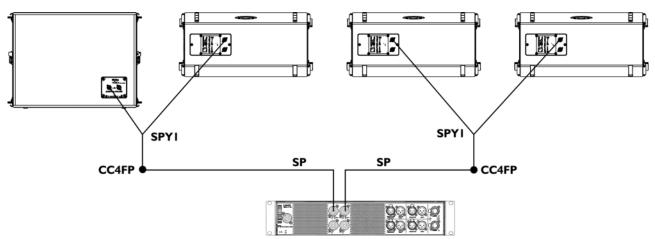


Option B

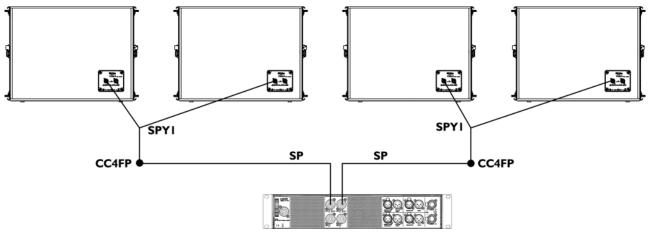
- Connect an **SP cable** (SP.7, SP5, SP10 or SP25) to the OUT1/OUT2 and OUT3/OUT4 connectors of the LA4 / LA4X.
- ► Use a CC4FP adapter to connect an SP-YI cable and separate the two output channels.



LA4 / LA4X option B maximum configuration with ARCS® WIDE/FOCUS



LA4 / LA4X option B maximum configuration with ARCS® WIDE/FOCUS + SB18m



LA4 / LA4X option B maximum configuration with SB18m

USER MANUAL

VERSION 3.0

3.3 Connection to LA8

•



Maximum number of enclosures per LA8

Two ARCS WIDE/FOCUS or two SB18m can be connected in parallel to each output channel on the LA8. Therefore, a single LA8 amplified controller can drive up to:

- $8 \times \text{ARCS}^{\text{\tiny (8)}}$ WIDE/FOCUS or
- 8 × SB18m or
- 4 × ARCS[®] WIDE/FOCUS and 4 × SB18m.



Cardioid configuration

Connect the reversed subwoofer(s) to OUT I to use the cardioid preset.

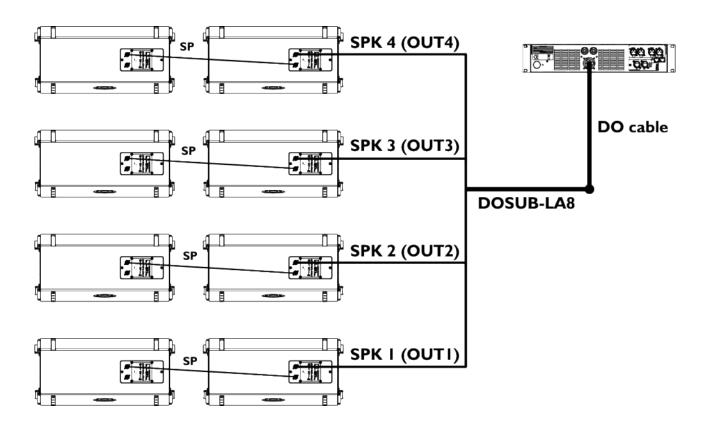


Impedance load

8 Ω for 1 enclosure, 4 Ω for 2 enclosures.

Option A

- Connect a **DO cable** (DO.7, DO10 or DO25) to the LA8 PA-COM[®] connector
- ► Use the **DOSUB-LA8** to separate the four output channels.
- ▶ If necessary, use **SP cables** to connect additional similar enclosures in parallel with the first ones.



LA8 option A maximum configuration with ARCS® WIDE/FOCUS

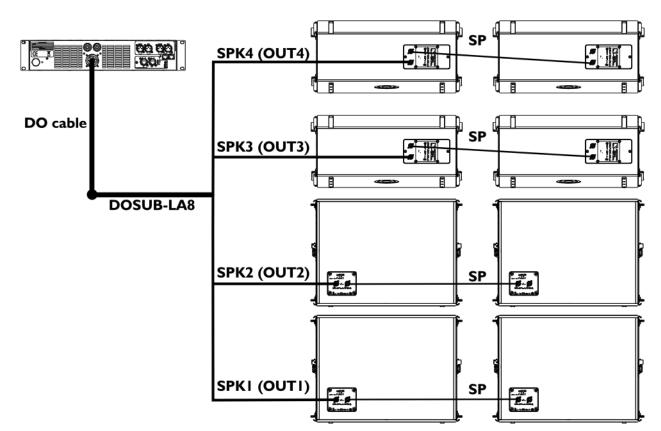


Corresponding DOSUB-LA8 SpeakON[®] points and LA8 output channels:

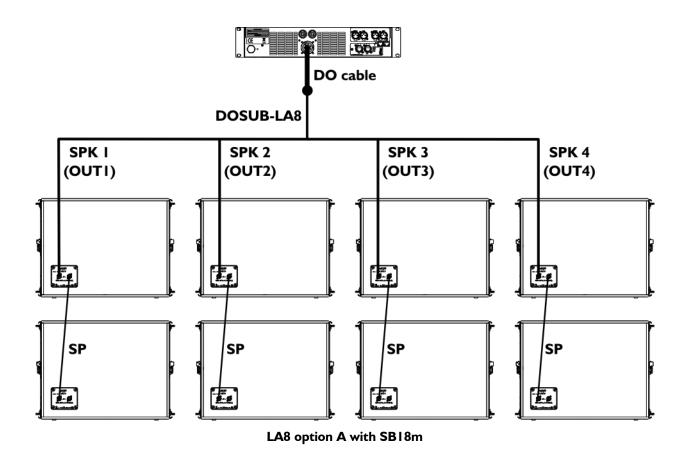
 SPK1 = OUT I
 SPK3 = OUT 3

 SPK2 = OUT 2
 SPK4 = OUT 4

ARCSWIFD_UM_EN_3.0



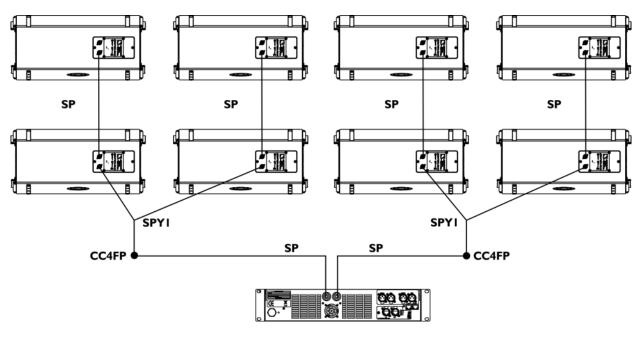
LA8 option A with ARCS[®] WIDE/FOCUS + SB18m



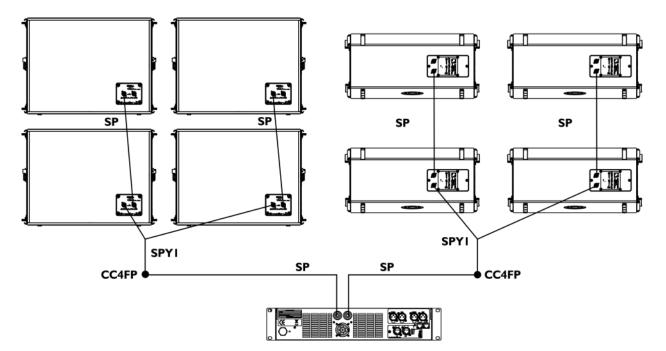
USER MANUAL

Option B

- ► Connect an SP cable (SP.7, SP5, SP10 or SP25) to the OUTI/OUT2 and OUT3/OUT4 LA8 SpeakON[®] connectors.
- ► Use a CC4FP adapter to connect an SP-YI cable and separate the two output channels.
- ▶ If necessary, use **SP cables** to connect additional similar enclosures in parallel with the first ones.

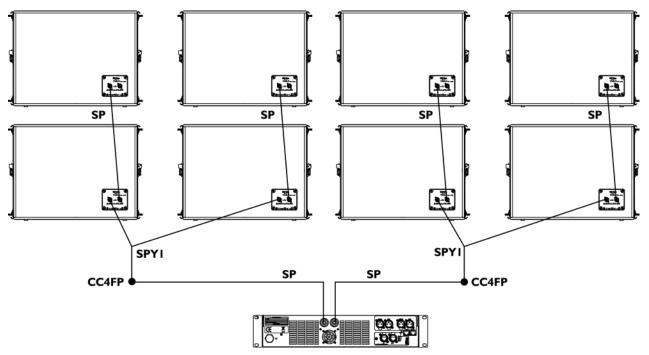


LA8 option B maximum configuration with ARCS® WIDE/FOCUS



LA8 option B with ARCS[®] WIDE/FOCUS + SB18m





LA8 option A maximum configuration with SB18m

USER MANUAL

VERSION 3.0

APPENDIX A PRESET DESCRIPTION

[ARCS_WIFO] and [ARCS_WIFO_FI]

The [ARCS_WIFO] preset allows for a reference frequency response in medium throw applications. The [ARCS_WIFO_FI] preset allows for a reference frequency response in short throw applications.

	Amerilifian autoute	Channels		Defa	ult paran	neters	
Loudspeaker elements	Amplifier outputs	Channels	Routing	Gain	Delay	Polarity	Mute
ARCS WIDE/FOCUS	OUT I	PA	IN A	0 dB	0 ms	+	ON
ARCS WIDE/FOCUS	OUT 2	PA	IN A	0 dB	0 ms	+	ON
ARCS WIDE/FOCUS	OUT 3	PA	IN B	0 dB	0 ms	+	ON
ARCS WIDE/FOCUS	OUT 4	PA	IN B	0 dB	0 ms	+	ON

[SB18_60]

The [SB18_60] preset provides the subwoofer enclosures with an upper frequency limit at 60 Hz.

	Anaplifier evenue	Channels	Default pa				
Loudspeaker elements	Amplifier outputs	Channels	Routing	Gain	Delay	Polarity	Mute
SB18	OUT I	SB	IN A	0 dB	0 ms	+	ON
SB18	OUT 2	SB	IN A	0 dB	0 ms	+	ON
SB18	OUT 3	SB	IN B	0 dB	0 ms	+	ON
SB18	OUT 4	SB	IN B	0 dB	0 ms	+	ON

[SB18 60 C]

The [SB18_60_C] preset provides the subwoofer enclosures with an upper frequency limit at 60 Hz.

It features optimized delay settings for SB18 arrays in cardioid configuration.

	Amplifier eutrute	Channala	Channels Default parameters				
Loudspeaker elements	Amplifier outputs	Channels	Routing	Gain	Delay	Polarity	Mute
Reversed SB18	OUT I	SR	IN A				ON
SB18	OUT 2	SB		0 dB	0		ON
SB18	OUT 3	SB			0 ms	+	ON
SB18	OUT 4	SB					ON



APPENDIX B RECOMMANDATION FOR SPEAKER CABLES



Cable quality and resistance

Only use high-quality fully insulated speaker cables made of stranded copper wire.

Use cables of gauge offering low resistance per unit length and keep the cables as short as possible.

The following table provides the recommended maximum length depending on the cable cross-section and on the impedance load connected to the amplifier.

				Recommended maximum length					
C	able cross-sect	8 Ω	load	4 Ω	load	2.7 0	Ω load		
mm ²	SWG	AWG	m	ft	m	ft	m	ft	
2.5	15	13	30	100	15	50	10	33	
4	13	11	50	160	25	80	17	53	
6	11	9	74	240	37	120	25	80	
10	9	7	120	390	60	195	40	130	

VERSION 3.0

APPENDIX C SPECIFICATIONS

ARCS FOCUS

Description	2-way passive enclosure, amplified by LA4 / LA4X / LA8 / LA12X					
Usable bandwidth (-10 dB)	55 Hz - 20 kHz ([ARCS_WIFO] preset)					
Maximum SPL ¹	I 39 dB ([ARCS_WIFO] preset)					
Coverage angle (-6 dB)	15° × 90°					
Transducers	LF: 1 × 12", weather-resistant, bass-reflex. HF: 1 × 3", diaphragm compression driver, DOSC® waveguide.					
Nominal impedance	8Ω					
RMS power handling	450 W					
Connectors	IN: I × 4-point SpeakOn [®] LINK: 4-point SpeakOn [®]					
Rigging components	Rigging rails and WIFORIG coupling bars.					
75 Dimensions Weight (net)	9 mm / 29.9 in 252 mm / 9.9 in 252 mm / 9.9 in 365 mm / 14.4 in 38 kg / 84 lb					
Cabinet:	Baltic birch plywood.					
Physical data	Dark Grey brown (Pantone 426C) Pure white (RAL 9010®) Custom RAL code on special order					
Front:	Steel grill with anti-corrosion coating, Airnet [®] fabric					
Protection R	ating: IP55					
Rigging comp	conditions using pink noise with crest factor 4 (preset specified in brackets)					

Peak level measured at 1 m under free field conditions using pink noise with crest factor 4 (preset specified in brackets).



ARCS WIDE

Description		2-way passive enclosure, amplified by LA4 / LA4X / LA8 / LA12X					
Usable bandwid	lth (-10 dB)	55 Hz - 20 kHz ([ARCS_WIFO] preset)					
Maximum SPL ¹		I 37 dB ([ARCS_WIFO] preset)					
Coverage angle	(-6 dB)	$30^{\circ} \times 90^{\circ}$					
Transducers		LF I \times 12", weather-resistant, bass-reflex.					
Transducers		HF I \times 3", diaphragm compression driver, DOSC $^{\circledast}$ waveguide.					
Nominal impeda	ance	8 Ω					
RMS power han	ndling	450 W					
Connectors		IN: I × 4-point SpeakOn [®] LINK: 4-point SpeakOn [®]					
Rigging compon	nents	Rigging rails and WIFORIG coupling bars.					
Dimensions	75	 9 mm/29.9 in 140 mm/5.5 in 140 mm/5.5 in 365 mm/14.4 in a): 36 kg/79 lb 					
	Cabinet:	Baltic birch plywood.					
	Finish:	Dark Grey brown (Pantone 426C)					
		Pure white (RAL 9010®)					
Physical data		Custom RAL code on special order					
	Front:	Steel grill with anti-corrosion coating, Airnet ${ m I\!R}$ fabric					
	Protection F	Rating: IP55					
	Rigging com						
² eak level measured at 1	I m under free field	l conditions using pink noise with crest factor 4 (preset specified in brackets).					

USER MANUAL

VERSION 3.0

<u>SB18m</u>

Description		Subwoofer enclosure, amplified by LA4 / LA4X / LA8 / LA12X					
Low frequency I	imit (-10 dB)	32 Hz ([SB18_100] preset)					
Maximum SPL ¹		138 dB ([SB18_100] preset)					
RMS power han	dling	700 W					
Transducers		$I \times I8$ " weather-resistant, bass-r	reflex				
Nominal impeda	ance	8 Ω					
Connectors		IN: I \times 4-point SpeakON [®]	LINK: I × 4-point SpeakON [®]				
Rigging compon	ients	Integrated pole-mount socket Captive coupling bars Handles integrated into the cabin	net				
Dimensions	543 mm / 21.4 in	759 mm / 29.9 in	<image/>				
	Weight (net):	62 kg / 137 lb					
	Cabinet:	Baltic birch plywood					
Physical data	Finish:	Dark Grey brown (Pantor Pure white (RAL 9010®) Custom RAL code on spe					
	Front:	Steel grill with anti-corros Airnet® acoustically neutra	ion coating				
	Rigging components:	Steel with anti-corrosion of	_				

Peak level measured at 1 m under half-space conditions using pink noise with crest factor 4 (preset specified in brackets).



L-Acoustics, an L-Group Company

13 rue Levacher Cintrat – 91460 Marcoussis – France +33 1 69 63 69 63 – info@l-acoustics.com www.l-acoustics.com

L-Acoustics GmbH

Steiermärker Str. 3-5 70469 Stuttgart Germany +49 7 11 89660 323

L-Acoustics Ltd.

PO. Box Adler Shine - Aston House Cornwall Avenue - London N3 1LF United Kingdom +44 7224 11 234

L-Acoustics Inc.

2645 Townsgate Road, Suite 600 Westlake Village, CA 91361 USA +1 805 604 0577



www.l-group.com